ELBOW AND STRAIGHT BRACKETS

Nominal (Ø) given See chart on Page 72 for actual (Ø) size

Round Tooling | Dimensions | Technical Specifications

[.69]

17.5

M10 FASTENERS

(4) PLACES

[1.50]

38.1

n

[2.56] 65.0

[3.80]

96.5

[1.75]

44.5

45°

[2.81]

71.4

[1.38]

34.9

[.69]

17.5


"**D**"

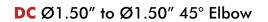
BOTH

ENDS

[.78] 19.9

DC Ø25mm/1.00" to Ø25mm/1.00" 45° Elbow



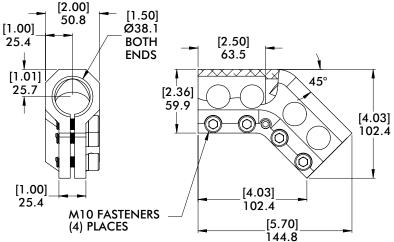




Weight

[1.41 lb]

.64 kg

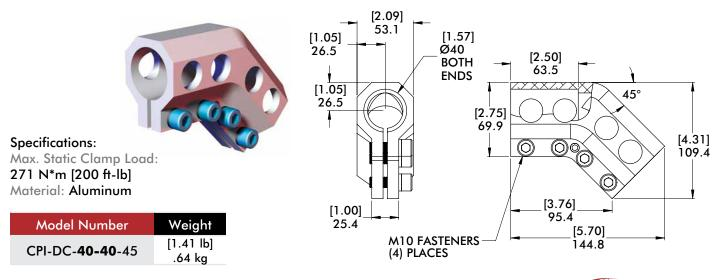


DC Ø40mm to Ø40mm 45° Elbow

Material: Aluminum

Model Number

CPI-DC-1515-45



Dimensions and technical information are subject to change without notice

EE-RND 34

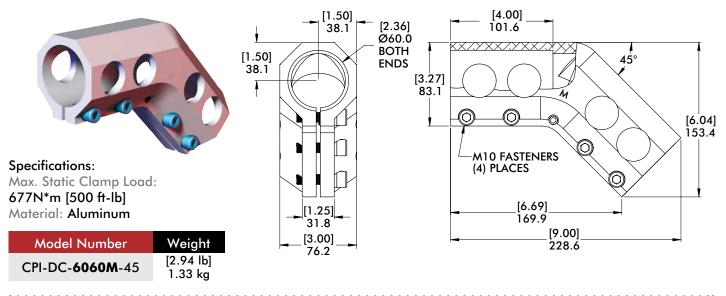


ELBOW AND STRAIGHT BRACKETS

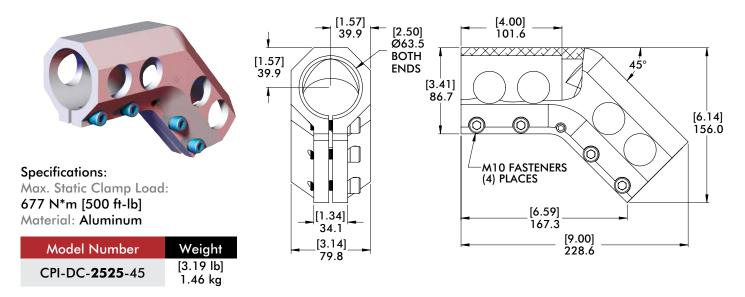
Round Tooling | Dimensions | Technical Specifications

DC Ø60mm to Ø60mm 45° Elbow

Nominal (Ø) given See chart on Page 72 for actual (Ø) size



DC Ø2.50" to Ø2.50" 45° Elbow



DC Ø25mm/1.00" to Ø25mm/1.00" Straight with Swivel



Specifications: Max. Static Clamp Load: 203 N*m [150 ft-lb] Material: Aluminum

EE-RND

35

Model Number	(Ø)" D ″	(Ø)" S ″	Weight
CPI-DC- 2525S -8	25mm	25mm	[.80 lb]
CPI-DC-10105-8	1.00″(in) 1.00″(in)	.36 kg	

